Supplementary information

Remote, fast actuation of programmable multiple shape memory

composites by magnetic fields

F.H. Zhang^{a,b}, Z. C. Zhang^a, C. J. Luo^b, I-Ting Lin^b, Yanju Liu^c, Jinsong Leng^{a,*}, and Stoyan K. Smoukov^{b,*}

Experimental

Materials

Nafion[®] solution with polymer content 5.0 wt% was purchased from DuPont (Wilmington, USA). Fe₃O₄ nanopowder was purchased from Aladdin Chemistry Co.,Ltd. (Shanghai, China). Poly(ethyleneoxide) (PEO) (Mn=900 000) was obtained from Changchun Jinghua Co., Ltd.(Changchun, China). All these chemicals were used without any further treatment.

Characterization

The morphology of Nafion/Fe₃O₄ membranes was observed by FEI Nova Nano SEM FEG.

The mechanical performance was tested with a dynamic mechanical analyzer (DMA, TA) at a constant frequency of 1 Hz from 25 °C to 120 °C at heating rate of 10 °C/min.

The magnetic property measurements were carried out on a vibrating sample magnetometer (VSM).

The shape memory effect was measured by dynamic mechanical analyzer (DMA, TA) in force control model.

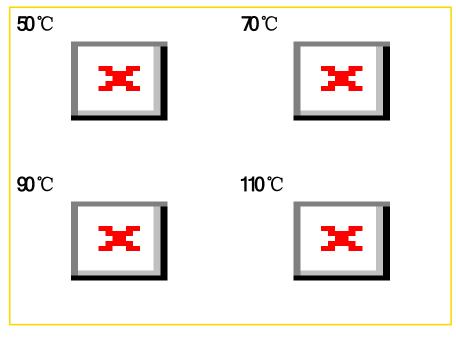


Fig. S1 SEM images of Nafion/Fe $_3O_4$ composite fibers treated under different temperatures.

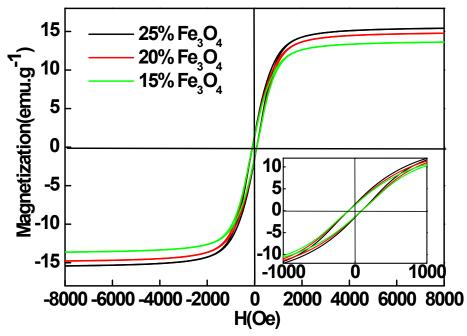


Fig.S2 VSM curves of Nafion/Fe $_3O_4$ composite fibers.

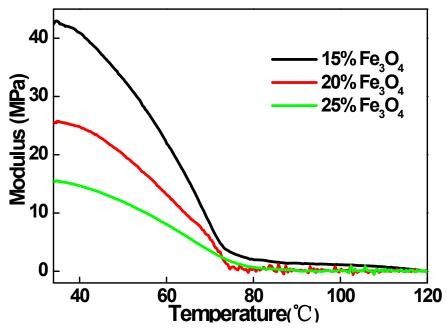


Fig. S3 DMA images of Nafion/Fe $_3O_4$ composites fibers.




Fig. S4 Dual-shape memory effect: (a) shape recovery performance induced by magnetic field, (b) shape memory cycle, (c) three cycles.




Fig. S5 Tangent delta curves (G''/G') vs temperature: (A) Nafion N117, (B) Nafion/Fe₃O₄ composites fibers.

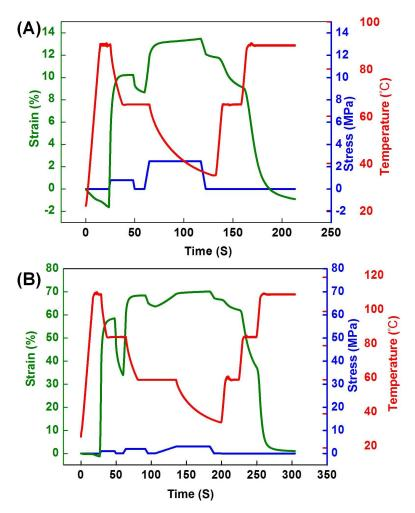


Fig. S6 (A) triple thermal mechanical cycle ($T_{d1} = T_{r2} = 90$ °C, $T_{d2} = T_{r1} = 70$ °C), (B) quadruple thermal mechanical cycle ($T_{d1} = T_{r3} = 110$ °C, $T_{d2} = T_{r2} = 85$ °C, $T_{d3} = T_{r1} = 60$ °C).

Equations (1) and (2) were used to calculate R_f and R_r for the multi-shape memory effect [5].

$$R_f(X \to Y) = \frac{\varepsilon_y - \varepsilon_x}{\varepsilon_{y,load} - \varepsilon_x} \times 100\%$$
(1)

$$R_{\rm r}(Y \to X) = \frac{\varepsilon_y - \varepsilon_{x,rec}}{\varepsilon_y - \varepsilon_x} \times 100\%$$
(2)

where X and Y denoted different shapes, $\epsilon_{y,load}$ was the maximum strain under load, ϵ_y and ϵ_x were the fixed

strains after cooling and load removal, and $\epsilon_{x,\text{rec}}$ was the strain after recovery.

Multi-shape	Shape fixity	Shape recovery
memory cycle	(%)	(%)
Triple-shape	S0→S1=93.1	S1→S0=94.7
memory cycle	S1→S2=71.4	S2→S1=82.9
Quadruple-	S0→S1=64.3	S1→S0=97.1
shape memory	S1→S2=95.7	S2→S1=96.5
cycle	S2→S3=66.2	S3→S2=89.2

Fig. S7 Shape recovery time vs output power (Nafion composite fibers with 25% Fe₃O₄).

Tab. S1. Shape memory properties of Nafion/Fe $_3O_4$ nanofibers.