Electronic Supplementary Material (ESI) for RSC Advances. This journal is © The Royal Society of Chemistry 2019

Supplementary Materials

Figure Caption

Fig.1S The schematic diagram of "pre-grafting polymerization and post-crosslinking/imprinting"

method

Fig.2S The schematic diagram of "grafting polymerization synchronized with crosslinking/ imprinting" method

Fig.3S The SEM images of D301 (a and b) and Cd-SIP (c and d)

Fig.4S The particle distribution curves of D301 and Cd-SIP

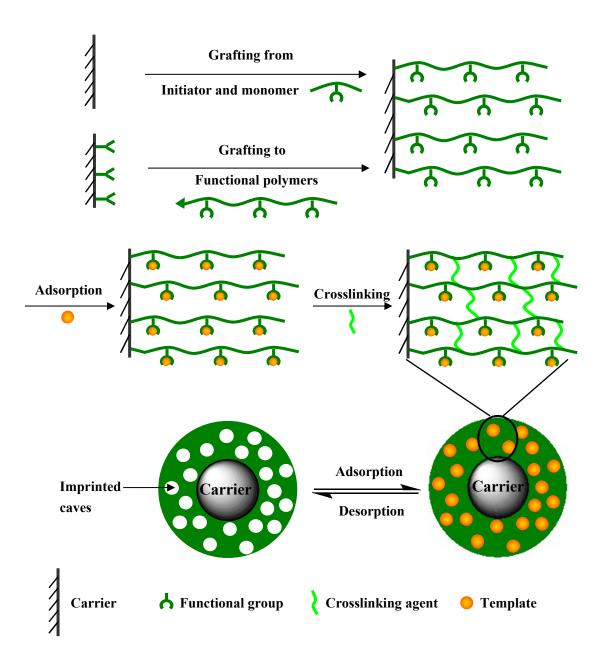


Fig.1S

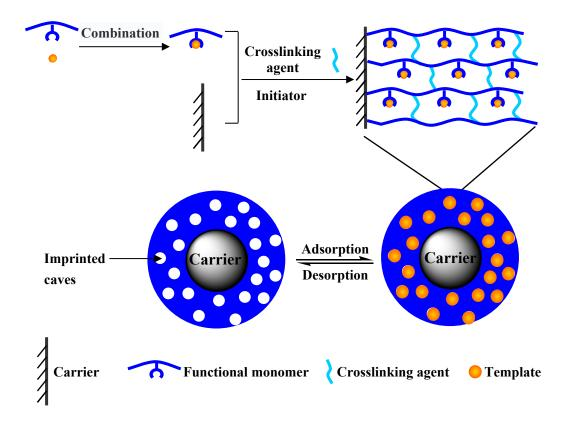


Fig.2S




Fig.3S

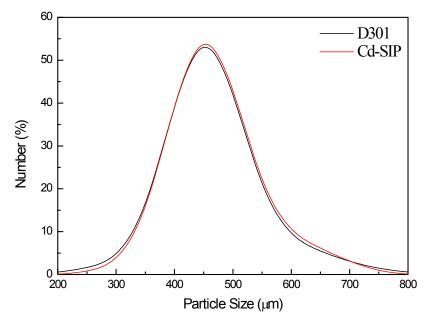


Fig.4S