Electronic Supplementary Material (ESI) for CrystEngComm. This journal is © The Royal Society of Chemistry 2015




Figure 1 SEM image of Ag/Bi $_{3.84}$ W $_{0.16}$ O $_{6.24}$  nanooctahedrons after 3 photocatalytic cycles




Figure 2 TEM image of  $Ag/Bi_{3.84}W_{0.16}O_{6.24}$  nanooctahedrons after 3 photocatalytic cycles

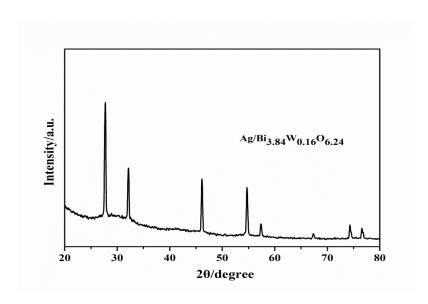


Figure 3 XRD pattern of Ag/Bi $_{3.84}$ W $_{0.16}$ O $_{6.24}$  nanooctahedrons after 3 photocatalytic cycles