Electronic Supplementary Material (ESI) for Food & Function. This journal is © The Royal Society of Chemistry 2021

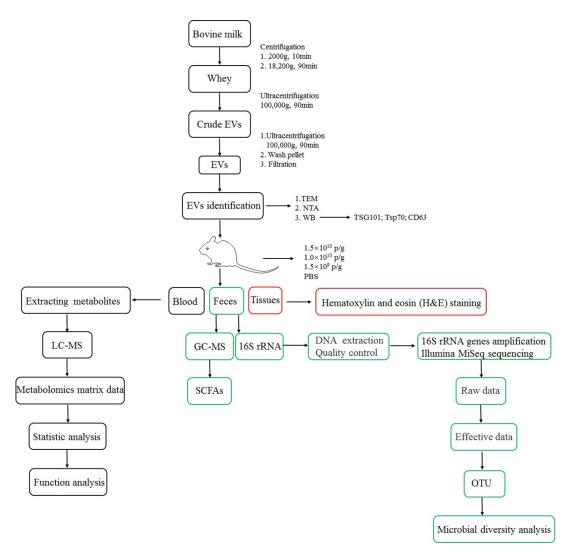


Figure S1. Schematic representation of the detailed steps involved in the experimental protocol.

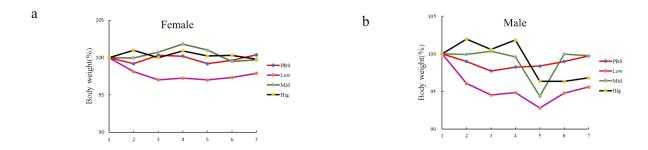


Figure S2 The changes of mice body weights during oral gavage different concentrations of milk EVs. a female mice, b male mice.

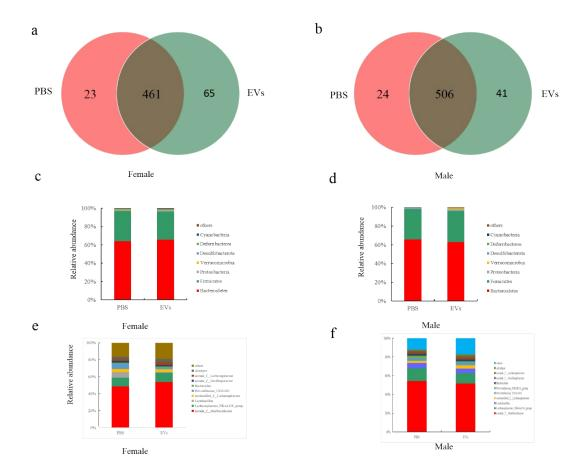


Figure S3. Effects of EVs on OTUs and composition of microbiota. **a-b** OTUs. **c-d** The composition of the predominant bacterial phyla. **e-f** The composition of the predominant bacterial genera (n = 5/6).