Electronic Supplementary Material (ESI) for Food & Function. This journal is © The Royal Society of Chemistry 2023

The **First** Western Blot

Figure 1G. Original data of WB

Figure 2E. Original data of WB

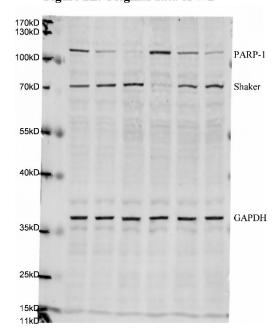


Figure 3D. Original data of WB

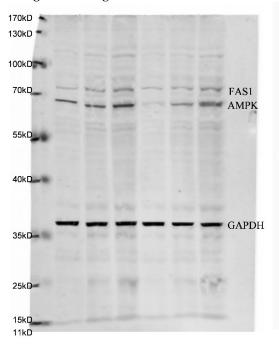
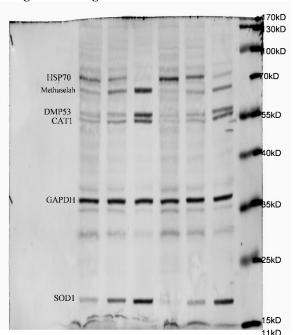


Figure 4L. Original data of WB



The **First** Western Blot

Figure 5C. Original data of WB

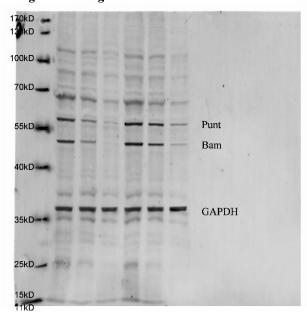


Figure 6B. Original data of WB

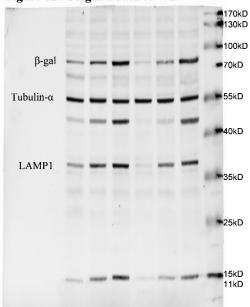
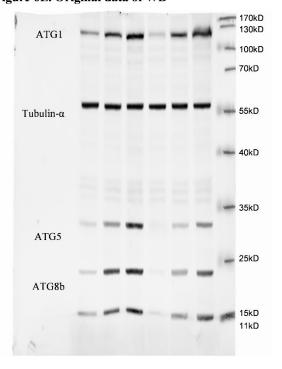
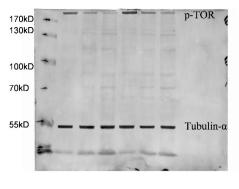
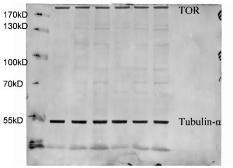


Figure 6E. Original data of WB







The **Second** Western Blot

Figure 1G. Original data of WB

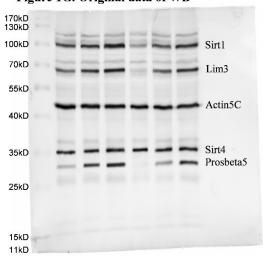


Figure 2E. Original data of WB

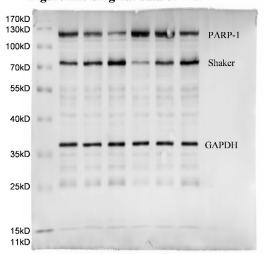


Figure 3D. Original data of WB

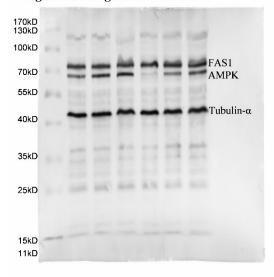
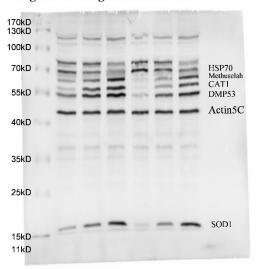


Figure 4L. Original data of WB



The **Second** Western Blot

Figure 5C. Original data of WB

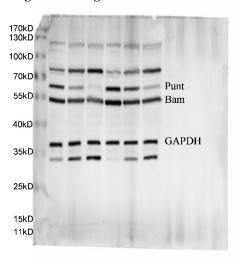


Figure 6B. Original data of WB

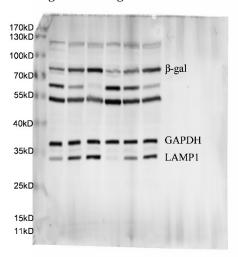
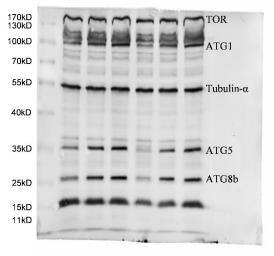
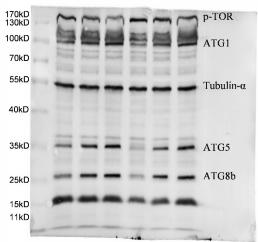


Figure 6E. Original data of WB





The **Third** Western Blot

Figure 1G. Original data of WB

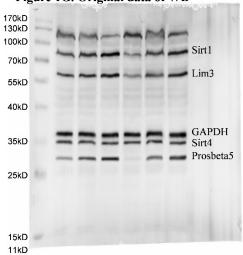


Figure 2E. Original data of WB

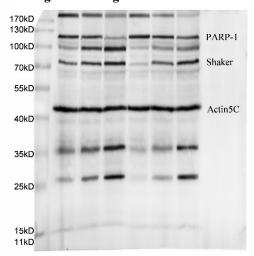
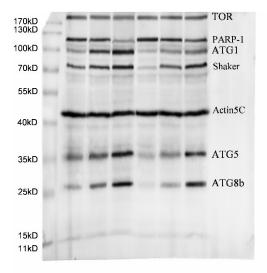
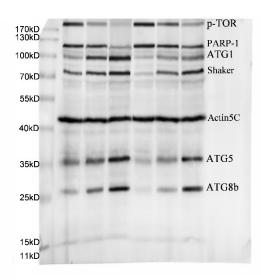


Figure 6E. Original data of WB





The **Third** Western Blot

Figure 3D. Original data of WB

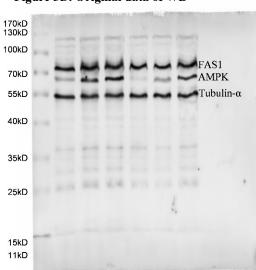


Figure 4L. Original data of WB

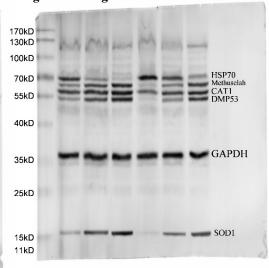


Figure 5C. Original data of WB

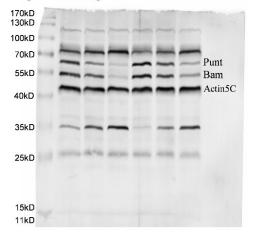


Figure 6B. Original data of WB

